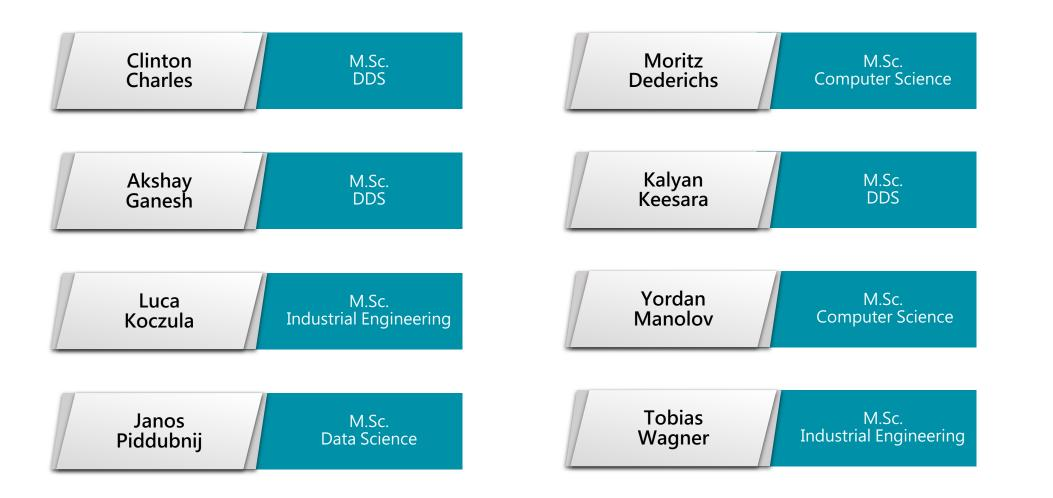
Optimized Packaging – INFORM

Final Presentation | 16th of July 2020

UNIVERSITY INFORM





1. Introducing the problem

Agenda

2. Tackling the problem: Assign Items to Boxes

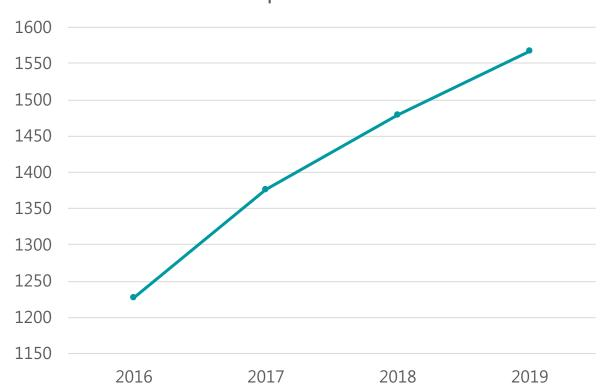
- i. Exact Approach: Split Model
- ii. Heuristic Approach: Genetic Algorithm & Best Match Heuristic
- iii. Heuristic Approach: Extreme Points
- 3. Tackling the problem: Assign Boxes to Pallets
 - i. Heuristic Approach: Peak Filling Slice Push
- 4. Comparing the Results
- 5. Working with our Python Package
- 6. Live Demo



https://www.flaticon.com/de/autoren/eucalyp



Introducing the Problem: Motivation



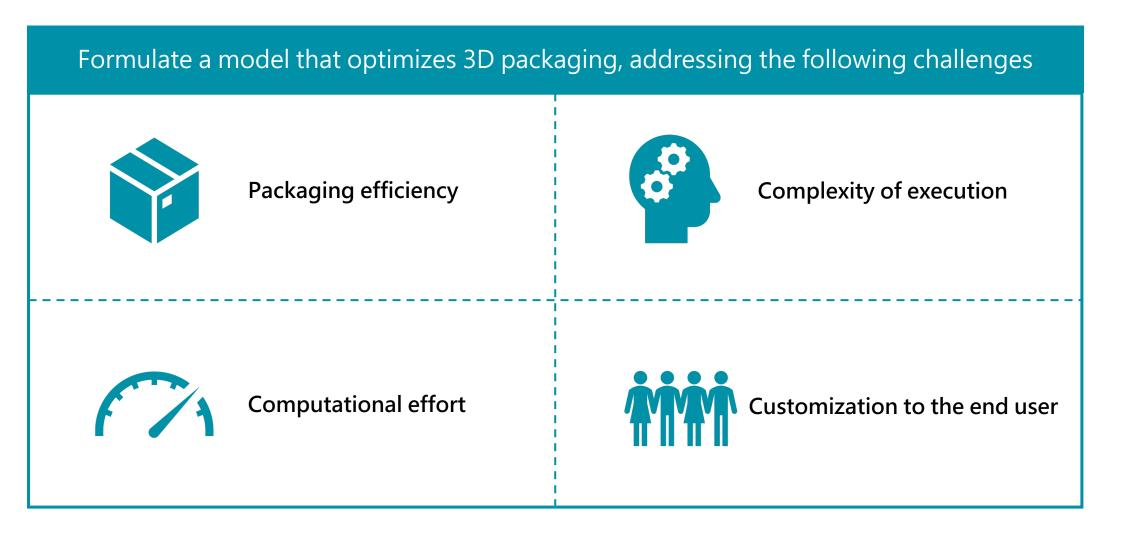
Number of parcels in millions¹

- Number of transported parcels by Deutsche Post has risen steadily over the last years
- The global delivery market had an estimated value of 430 bn USD in 2019²
- The global pallets market size was estimated to be 59,91 bn USD in 2018 with wood being the most used material³
- Improved Efficieny = Better Margins + Reduced Ecologocical Footprint

¹Deutsche Post. (2020). Anzahl der beförderten Pakete durch die Deutsche Post in Deutschland von 2016 bis 2019 (in Millionen Stück). Statista. Statista GmbH. Zugriff: 13. Juli 2020. https://de.statista.com/statistik/daten/studie/476935/umfrage/anzahl-der-befoerderten-pakete-durch-die-deutsche-post/, ²https://apex-insight.com/product/global-parcel-delivery-market/, ³https://www.fortunebusinessinsights.com/industry-reports/pallets-market-100674



Introducing the problem: Problem statement



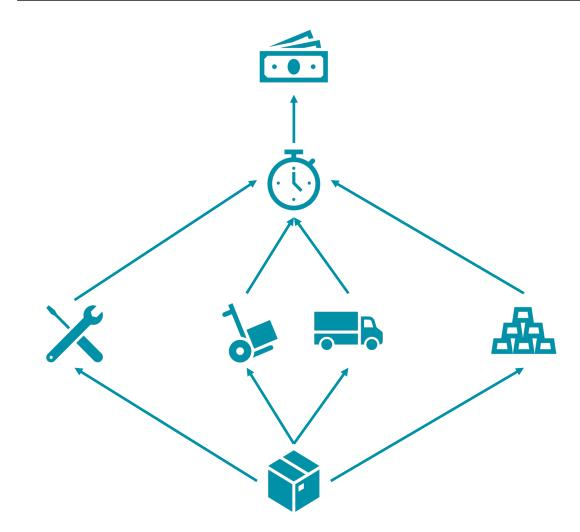


Highlights on Amazon's solution to this problem:

- Software system displays the suitable box sizes to pick from
- Launches a pilot project on testing robots that create custom sized carton wrapping⁴
- Limitations:
 - Practical feasibility
 - Not possible to fully replace human workers in the near future
- Currently, only a handful of small players are offering solutions in this area

⁴ https://www.reuters.com/article/us-amazon-com-automation-exclusive/exclusive/amazon-rolls-out-machines-that-pack-orders-and-replace-jobs-idUSKCN1SJ0X1

Introducing the problem: Business Use Case @INFORM

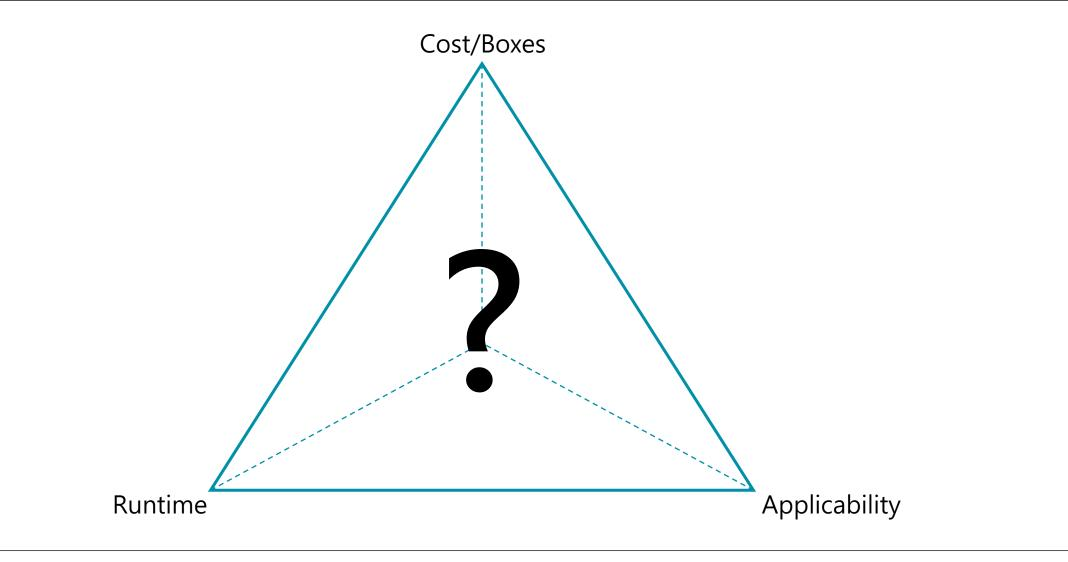


7

- Great complement to SyncroTess
- First mover advantage as a big player
- Reap the benefits of trickle-up
- In-line with INFORM's characteristic on being environment-friendly



Introducing the problem: Conflict of objectives






Agenda

1. Introducing the problem

2. Tackling the problem: Assign Items to Boxes

- . Exact Approach: Split Model
- ii. Heuristic Approach: Genetic Algorithm & Best Match Heuristic
- iii. Heuristic Approach: Extreme Points
- 3. Tackling the problem: Assign Boxes to Pallets
 - i. Heuristic Approach: Peak Filling Slice Push
- 4. Comparing the Results
- 5. Working with our Python Package
- 6. Live Demo



https://www.flaticon.com/authors/pixel-perfect

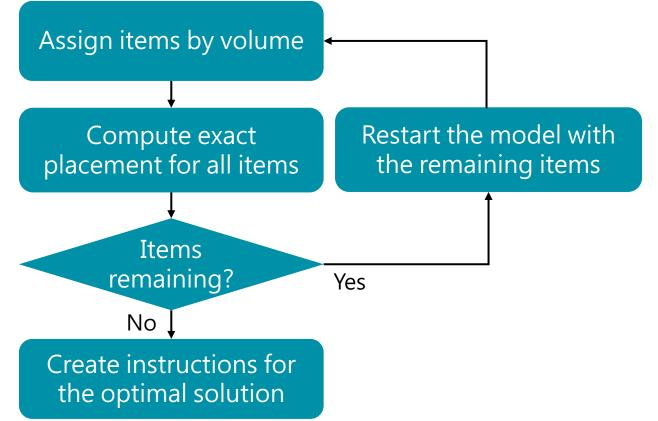


- 3D bin packing is a well-investigated problem in operations research
- The optimization problem often can't be solved in reasonable time
- Improve run time by splitting the problem into two subproblems





- Objective: Minimize the number of boxes needed to fit all items in an order
- 1. Assign items to a minimal number of boxes based on volume
- 2. Compute the exact placement for all items inside a box
- 3. If items could not be placed restart model for those items





- Problem: There exists a vast number of ways to fit the items into a box
 - Terminate optimization program once a feasible packing is found
- Allow processing of multiple orders simultaneously



Slice Push

Split Model



✓ **Objective:** Minimize number of boxes

- ✓ Implemented in Python 3
- ✓ Gurobi backend
- ✓ Multiprocessing
- ✓ Support for rotation of items
- ✓ Support for pallet packing with PFSP





Benchmarking: Datasets and Metrics

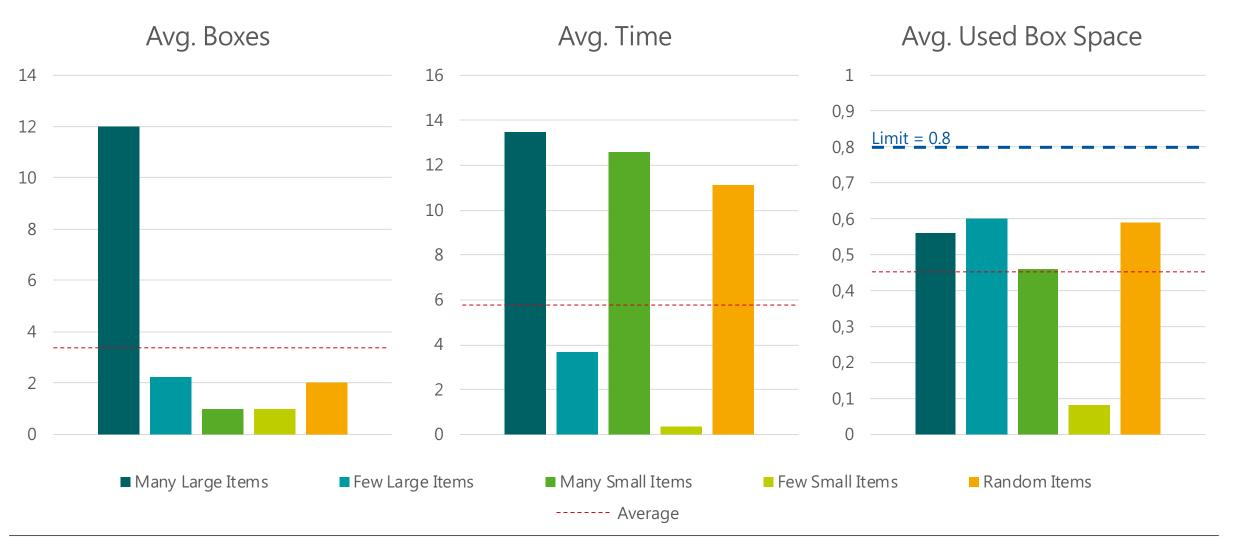
Split Model Genetic

Set 1 Set 2 Set 4 Set 3 Set 5 $\widehat{}$) ·] ·] · Few Many Many Few Random Small Small Large Large Items Items Items Items Items Avg. Used Box Space Avg. Boxes Avg. Time

https://www.flaticon.com/de/autoren/pixel-perfect

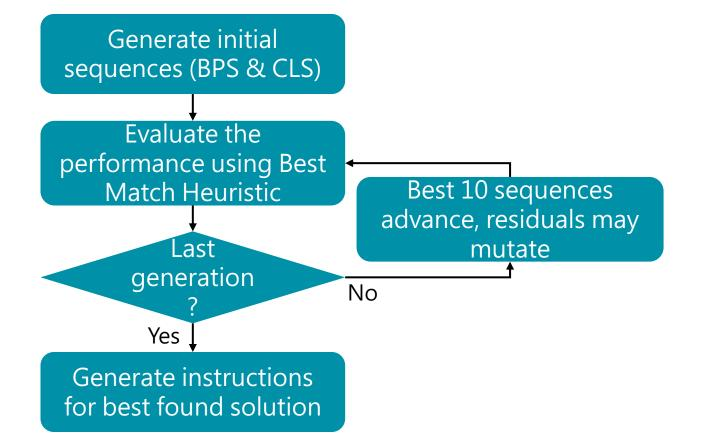


Split Model: Benchmark Results





Split ModelGenetic
ApproachExtreme
PointsPeak Filling
Slice Push



- Evolutionary approach: Generations and chromosomes
- Based on multiple fixed sequences of items and boxes
- Initialization with ordered and random sequences
- Evaluation of sequences via 'fitness' calculated by a heuristic
- Chromosomes might advance directly or mutate in each generation
- Based on a publication by Li et al. (2014)⁵

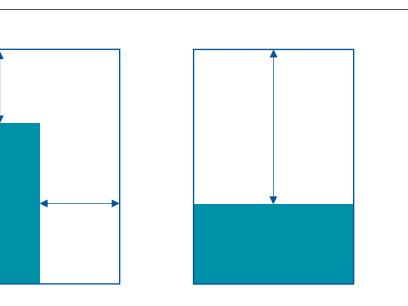
⁵ "A genetic algorithm for the three-dimensional bin packing problem with heterogeneous bins ". Li et al. 2014. Proceedings of the 2014 Industrial and Systems Engineering Research Conference.

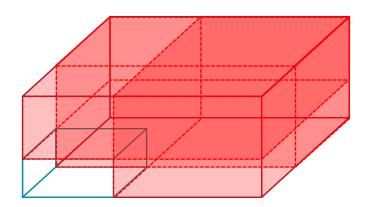




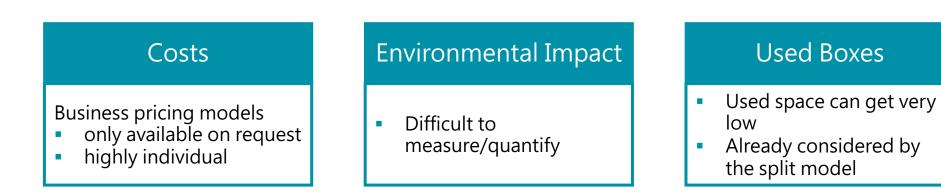
Best Match Heuristic: How it works

- 1. Open a box of the CLS and initialize its Empty Maximal Space (EMS) as the size of the selected box
- 2. Select an item from BPS while maximizing the used space of the considered EMS and item
- 3. Determine the item orientation by the minimal margin method
- 4. Place the item into the box
- 5. Update Empty Maximal Spaces (EMSs)
- If the next item fits into an EMS, go to Step 2 6.
- Else open the next box, go to Step 1
- Repeat until all items are packed









Used Box Space

- 1. Less wasted space
- 2. Less cushioning and packing material
 - 3. Comparably low cost
 - 4. Higher vehicle capacity utilization



- ✓ Objective: Maximize Used Box Space
- ✓ Implemented in Python 3
- Standard (Open Source) Libraries
- ✓ Highly customizable by the end user without touching a line of code
- ✓ No expensive solver license needed (like Gurobi)
- Calculation of total and individual weight of boxes
- ✓ Support for rotation of items
- ✓ Support for pallet packing by using PFSP heuristic



Genetic Approach Peak Fillinc

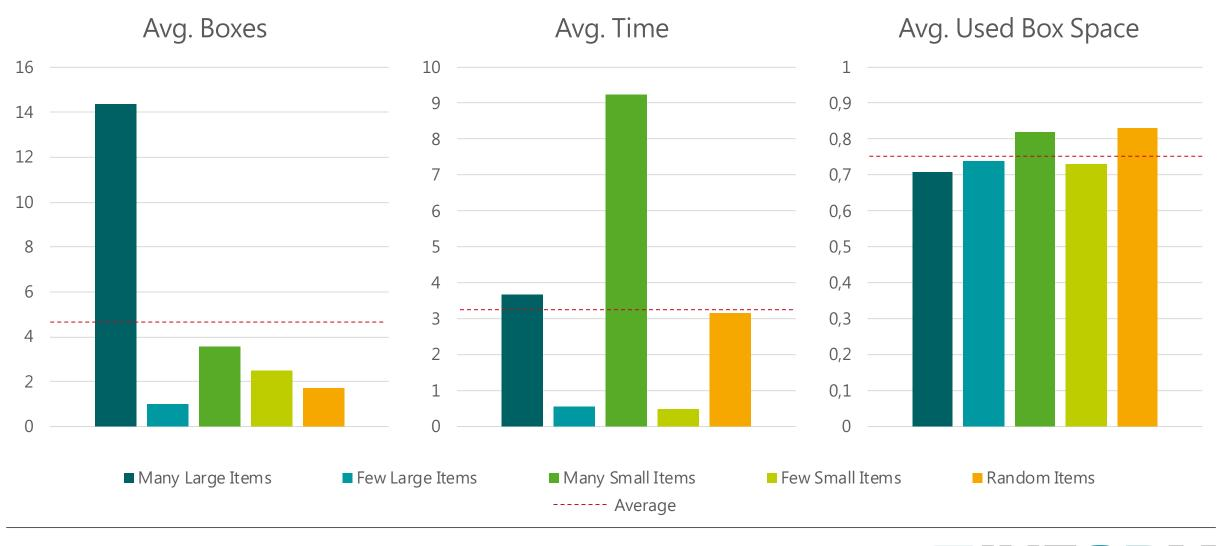
Slice Pusl



Genetic Approach: Benchmark Results

lit Model Genetic Extreme Peak Fillin Approach Points Slice Pus

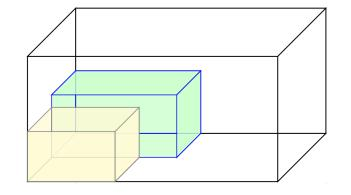
INFORM



Based on a publication by Crainic et al. (2008)⁶

Whenever a new item is to be placed into a box,

- Put the item next to the 'walls' of the current EPs
- If any fits, choose the smallest increase
- New EPs are the maximum corner points of all items

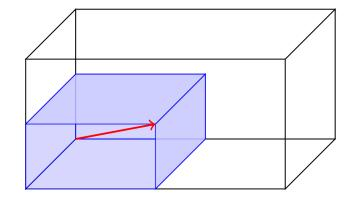


Peak Fillinc

Slice Pus

Extreme

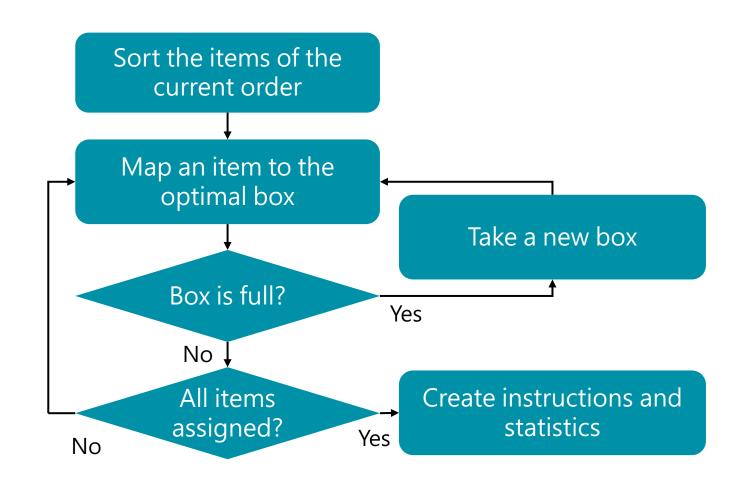
Points



⁶"Extreme Point-Based Heuristics for Three-Dimensional Bin Packing". Carinic et al. 2008. INFORMS Journal on Computing Vol. 20 p. 368-384



 'Optimal' depends on the options specified to the heuristic





Extreme Points: How it works

- Input: order containing N items
- Output: list of **M** boxes packed with the input items
- All items are sorted in decreasing order %
- Restrictions/Properties
 - Successor items are of sizes less or equal to predecessor ones
 - All items keep their orientation after insertion into a box
- Criteria for sorting items
 - Area
 - Height
 - First height, then volume
 - First volume, then height
 - First area, then height
 - First height, then area



Extreme Points

Slice Push

EP-FFD: first fit

- Put an item into a box
- If the current box is too full for the item, pick a new box
- Time complexity: $\Omega(3 \cdot M \cdot N) \subseteq O(N^2)$

EP-BFD: best fit

Before inserting the current item:

- If no previously packed box has enough room, place the item in a new box
- Otherwise pick one which maximizes f_m
- Time complexity: depends on f_m

The merit function f_m is one of: maximize free volume after item insertion, minimize packing size, minimize packing size leveled, maximize residual spaces ∞



✓ **Objective:** Minimize Processing Time

- ✓ Implemented in Python 3
- Standard Libraries for (algebraic) computation, data structures, sorting
- ✓ Very fast
- 🗸 100 % FOSS: 🗞
 - ✓ No 3rd party vendor lock-in
 - ✓ Easy set-up
 - Highly customizable (transpiling)



Peak Fillinc

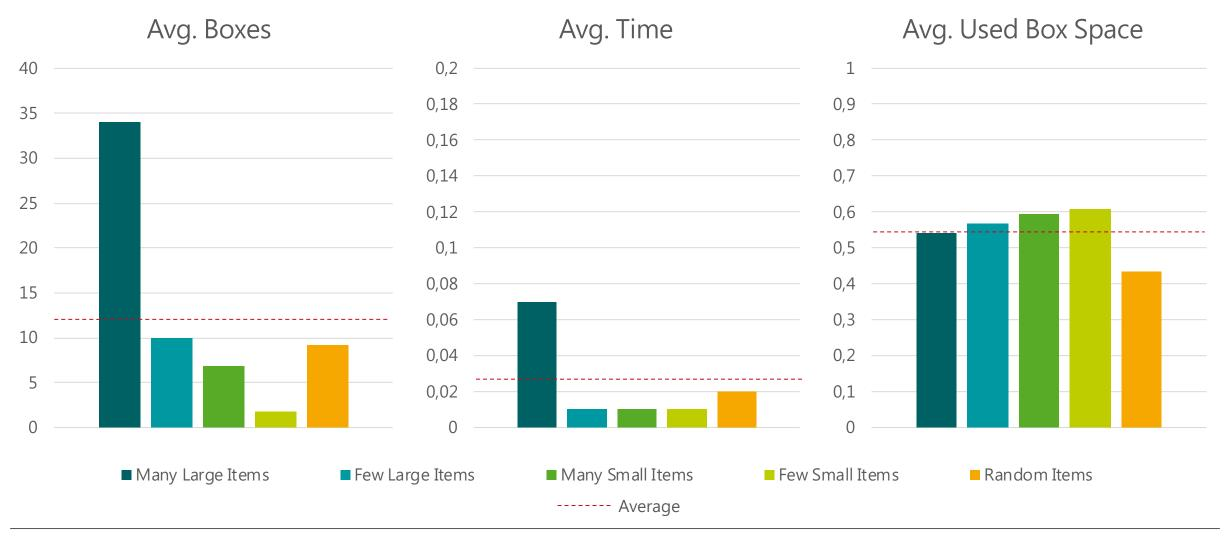
Slice Push

Extreme Points



Extreme Points: Benchmark Results

'INFORM



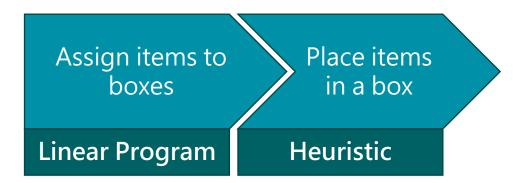


- Combine strengths of both model approaches
 - Minimal number of boxes by mathematical formulation
 - Speed from a heuristic
- Common approach in practice
- Easy to implement: both models are already implemented
 Only thing to do: connect both approaches





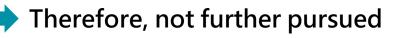
Combine Split Model and Heuristics: How it works



- Objective: Minimize the number of boxes needed to fit all items of an order
 - 1. Use the linear program to assign items to boxes
 - 2. Use a heuristic to place items into box
- Try to achieve a considerable run time improvement while maintaining a comparably high solution quality



- Problem: Only combined the worst of both approaches
- Combination is only slightly faster than the linear program
- Needs many more boxes than the linear program
 - Often even more boxes than the heuristic on its own







Agenda

1. Introducing the problem

2. Tackling the problem: Assign Items to Boxes

- i. Exact Approach: Split Model
- ii. Heuristic Approach: Genetic Algorithm & Best Match Heuristic
- iii. Heuristic Approach: Extreme Points

3. Tackling the problem: Assign Boxes to Pallets

- i. Heuristic Approach: Peak Filling Slice Push
- 4. Comparing the Results
- 5. Working with our Python Package
- 6. Live Demo

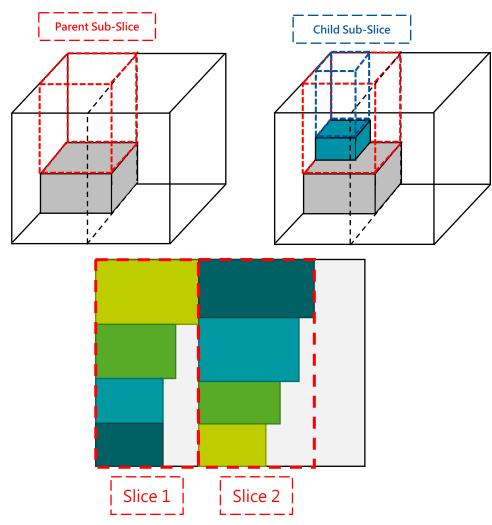






Peak Filling Slice Push: Why?



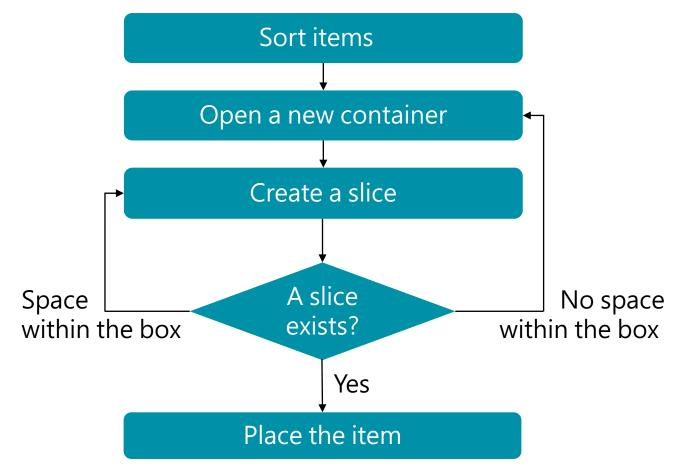


- A recursive divide and conquer algorithm
- A combination of first fit and sweep heuristic
- The box is divided into slices and sub-slices based on the dimension of items
- The largest box always goes to the bottom
- Forms a pyramid arrangement, making it easier to pack
- Based on a publication by Maarouf et al. (2008)⁷

⁷ and Images inspired by: "A New Heuristic Algorithm for the 3D Bin Packing Problem". Maarouf et al. 2008. Elleithy K. (eds). Innovations and Advanced Techniques in Systems, Computing Sciences and Software Engineering. Springer, Dordrecht



Peak Filling Slice Push: How it works



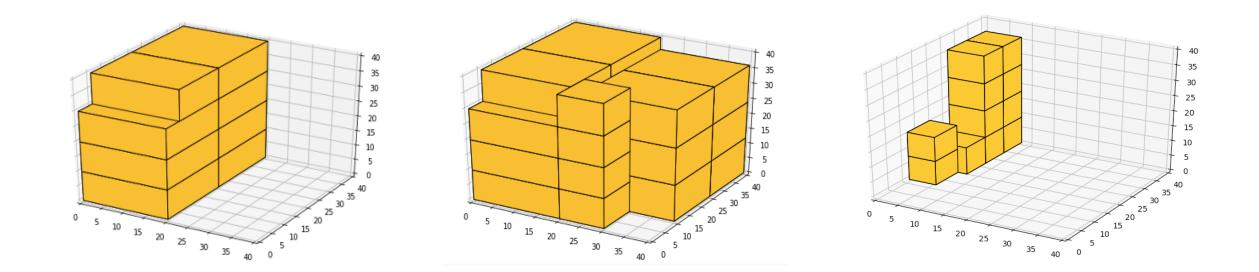
 Items are sorted in decreasing order of dimensions

Peak Filling Slice Push

- Peak filling packs the items one on top of another until the top of the container is reached
- Proceeds to the next slice when there is no more room for any of the items within the current slice
- Proceeds to the next box when there is no room for any more slices



Peak Filling Slice Push: Graphical representation







Peak Filling Slice Push

Bin packing

- ✓ Split Model
- ✓ Genetic Approach
- ✓ Extreme Points Heuristic
- ✓ Combination of approaches

Pallet packing

✓ Peak Filling Slice Push Heuristic

- PFSP considers only one type of container which is generally the case with pallet packing
- PFSP inherently builds a pyramid arrangement of items, thereby facilitating easy loading and unloading for human packers
- PFSP can easily be combined with other approaches and is also very fast



Agenda

1. Introducing to the problem

2. Tackling the problem: Assign Items to Boxes

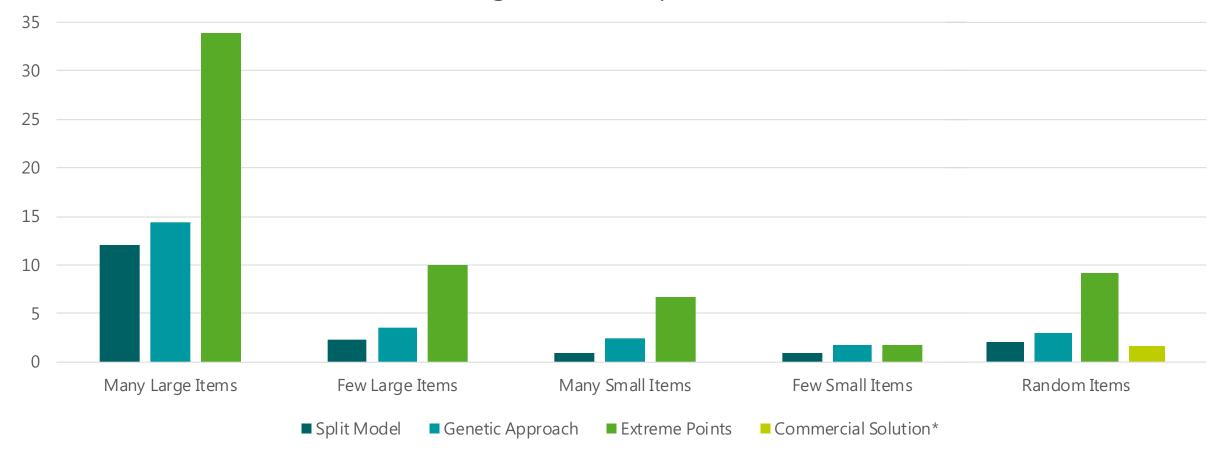
- i. Exact Approach: Split Model
- ii. Heuristic Approach: Genetic Algorithm & Best Match Heuristic
- iii. Heuristic Approach: Extreme Points
- 3. Tackling the problem: Assign Boxes to Pallets
 - i. Heuristic Approach: Peak Filling Slice Push
- 4. Comparing the Results
- 5. Working with our Python Package
- 6. Live Demo





Comparing the Results: Used boxes

Avg. Used Boxes per Order

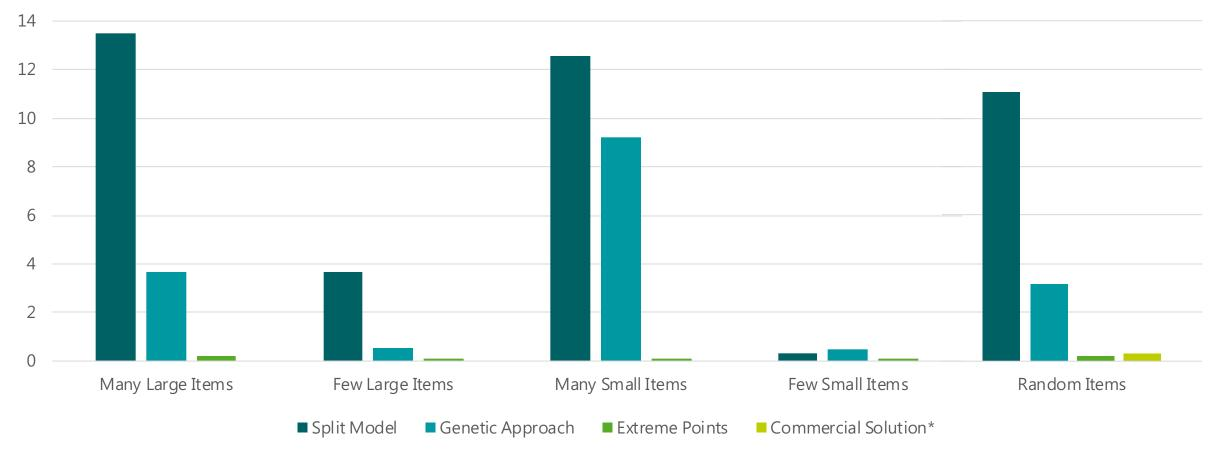


*: 3Dbinpacking (https://www.3dbinpacking.com/en/). All benchmarks for this solution were generated using the demo tool on the website.



Comparing the Results: Spent time

Avg. Spent Time per Order (s)



*: 3Dbinpacking (https://www.3dbinpacking.com/en/). All benchmarks for this solution were generated using the demo tool on the website.



Comparing the Results: Used box space

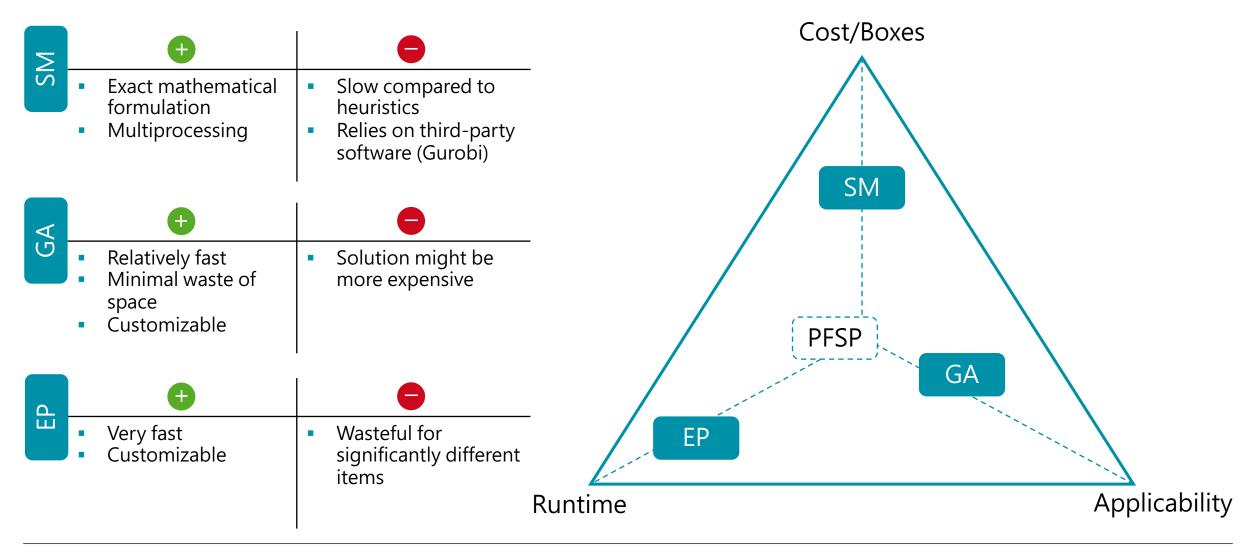
90 80 70 60 50 40 30 20 10 0 Many Small Items Few Small Items Random Items Many Large Items Few Large Items Commercial Solution* Split Model Genetic Approach Extreme Points

Avg. Used Box Space per Order (%)

*: 3Dbinpacking (https://www.3dbinpacking.com/en/). All benchmarks for this solution were generated using the demo tool on the website.




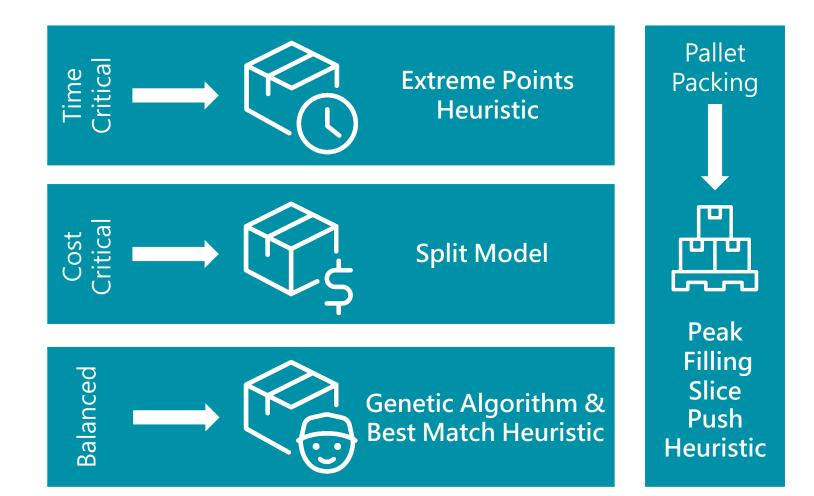
Comparing the Results: Conflict of objectives





Comparing the Results: Rough guideline





https://www.flaticon.com/de/autoren/pixel-perfect, https://www.flaticon.com/de/autoren/freepik




Agenda

1. Introducing to the problem

2. Tackling the problem: Assign Items to Boxes

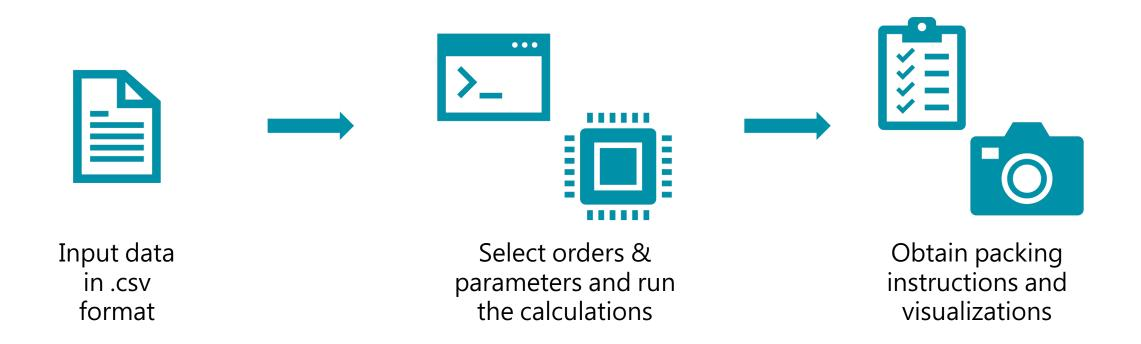
- i. Exact Approach: Split Model
- ii. Heuristic Approach: Genetic Algorithm & Best Match Heuristic
- iii. Heuristic Approach: Extreme Points
- 3. Tackling the problem: Assign Boxes to Pallets
 - i. Heuristic Approach: Peak Filling Slice Push
- 4. Comparing the Results
- 5. Working with our Python Package
- 6. Live Demo



https://www.flaticon.com/authors/smashicons



Working with our Python Package: Workflow





Working with our Python Package: Quickstart guide

- Install our Python package using wheel
- All presented modules can be used via command line

>_

- Start the desired solving approach by executing its dedicated run script
- Detailed documentation of customization options available via -h/--help
- What's needed as input:
 - 1. .csv file containing the orders
 - 2. .csv file containing the box dimensions


| usuge. run_spere_modee. | input boxes output |
|-------------------------|--|
| positional arguments: | |
| input | path to the input file to be read |
| boxes | path to the csv file containing the dimensions of all boxes |
| output | path to the folder to store all output files. Expected to end on '\' or '/' depending on the operating system |
| optional arguments: | |
| -h,help | show this help message and exit |
| -f FIRST,first FIRST | |
| | order ID of the first order in the input file to be packed. If none is given the packing will start with the first order in the input file |
| -l LAST,last LAST | order ID of the last order in the input file to be packed. If none is given the packing will end with the last order in the input file |
| version | show program's version number and exit |

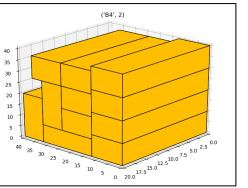


Working with our Python Package: Output & visualization

Align the height of the item along the length of the box Align the length of the item along the width of the box

Place item of type A494 at position x: 20.0, y: 0.0 Align the height of the item along the length of the box





- 1. Textual instructions
- 2. Top-down 2D view
- 3. 360° 3D animation
- Directory structure:
 - Automatic creation of a directory for each processed order to enable easy access to the generated instructions





Conclusions:

- The choice of the model depends on your needs
- Each model has advantages and disadvantages
- Visualization is a powerful tool that simplifies the packing process

Possible improvements:

- Further simplify the packing instructions
- Provide more sophisticated visualization tools
- Further refine our models
- Explore additional objective functions based on the business customer pricing models of different dispatchers

https://www.flaticon.com/authors/surang



Agenda


1. Introducing to the problem

2. Tackling the problem: Assign Items to Boxes

- i. Exact Approach: Split Model
- ii. Heuristic Approach: Genetic Algorithm & Best Match Heuristic
- iii. Heuristic Approach: Extreme Points

3. Tackling the problem: Assign Boxes to Pallets

- . Heuristic Approach: Peak Filling Slice Push
- 4. Comparing the Results
- 5. Working with our Python Package
- 6. Live Demo



https://www.flaticon.com/authors/pixel-perfect



Live Demo



Thank you for your attention!

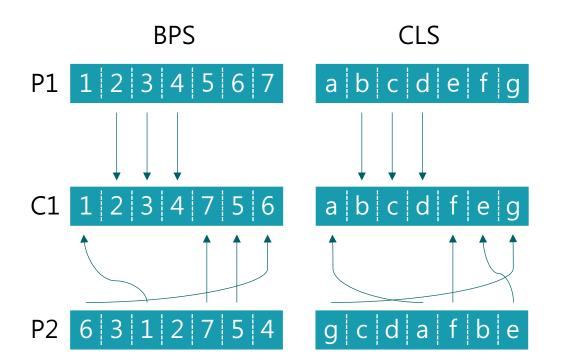
Any questions? Please feel free to ask!







- two parents generate two offsprings/children
- two cutting points are selected, named i,j with i < j
- Generating C1
 - Copy elements between i and j from P1
 - Missing elements by sweeping P2 circularly from j + 1
- Generating C2
 - Analogous to C1 with exchange of P1 and P2



Genetic

Approach

Peak Fillinc

Slice Push



Convention: the parts after *max* are introduced by the complexity of each merit function

- 1. Maximize free volume: pick the box which would be left with the most free volume after accommodating the item. Time complexity: $O(N^2 + N * \max\{1,1\}) = O(N^2)$
- 2. Minimize the maximum packing size: choose the box where either the item is placed on top or, if not possible, the box with the most free surface. Time complexity: $O(N^2 + N * \max\{1, N\}) = O(N^2)$
- 3. Level the EPs: choose the box whose EPs will have the least increase in height. Time complexity: as above. Time complexity: $O(N^2 + N * \max\{1, N\}) = O(N^2)$
- 4. Maximize the utilization of the Residual Space (RS). RS is roughly the same concept as EMSs in the Genetic Algorithm, namely the cubes defined by projecting the EPs to the walls of a box. Pick the box with the smallest RS still fitting the item. Time complexity: $O(N^2 + N * \max\{1, N\}) = O(N^2)$



Extreme Points: Why sort?

Split ModelGenetic
ApproachExtreme
PointsPeak Filling
Slice Push

Example assuming sorting by area





 \leftarrow

With sorting:

Without sorting:

 (\leftarrow)

